# JYACHTS.

JD Yachts 80 The Esplanade Weymouth Dorset United Kingdom DT4 7AA

Tel: +44 (0)1305 766 504 sales@jdyachts.com



# PRINCESS 42 POLYPUS

GBP 249,950 INC TAX

# **MAIN CHARACTERISTICS**

Year: 2004

Hull Colours: White

Lying: Portland, UK

Engine(s): 2 x 430 HP Diesel Volvo TAMD 74L EDC

Hours: 842

Length: 13.48 m / 44' 3"

Beam: 4.140 m / 13' 7"

Draft: 1.090 m / 3' 7"

Weight: 16 tons

Fuel Capacity: 1362 litres / 299 gallons

Water Capacity: 455 litres / 100 gallons

Accommodation: 6 berths in 2 cabins

#### **EXTRAS**

- NEW Exterior Cockpit & Flybridge Upholstery trimmed in Silvertex (Colour Titanium with Navy Blue Inserts Embossed with Princess Emblem) (2022)
- NEW Raymarine Axiom 9" Touchscreen MFD to Upper Helm (2022)
- Furuno Navnet GPS/Radar Chartplotter to Lower Helm
- Furuno Open Array Radar
- Side Power Bow Thruster with Joystick Controls to both Helms
- Side Power Stern Thruster with Joystick Controls to both Helms
- Fischer Panda 4Kva Generator
- Eberspacher Heating
- NEW Step Lighting to Flybridge (2023)
- NEW Underwater Lights (2023)
- NEW Cockpit Canopy (2023)
- Raymarine ST60 Depth Log to Lower Helm
- Raymarine ST60 Speed Log to Lower Helm
- Raymarine ST60 Tridata Log to Upper Helm
- Raymarine ST6000+ Autopilot to both Helms
- Holding Tank
- NEW Samsung Microwave (2020)
- NEW Flybridge Covers (2020)
- NEW 4G Router (2021)
- NEW Illuminated Boat Name Aft (2021)
- NEW Hitachi Smart TV to Saloon (2021)
- NEW USB Port and iPad Brackets to Saloon (2022)
- Saloon Sofa to Berth Conversion
- Teak Laid Cockpit
- Teak Laid Bathing Platform
- Teak Laid Steps to Sidedecks
- NEW (2022) 2 x Engine Batteries and 4 x Domestic Batteries

#### STANDARD SPECIFICATION

#### **DECK FITTINGS**

Teak-laid transom platform, cockpit deck, flybridge stairway and stairs to side decks

Reversible electric anchor winch with foredeck, main helm and flybridge controls

Self-stowing 16kg Delta anchor with 30 meters of chain

Stemhead roller with automatic anchor launch and retrieve

Deck hatch access to chain locker

Stainless steel bow, stern and spring cleats

Bow and stern fairleads

Stainless steel pulpit and guard rails

Stainless steel coachroof and flybridge handrails

Foredeck hatch

Stainless steel rubbing band with rubber insert

Full set of IMCO navigation lights

Riding light

Dual station remote control searchlight

Twin electric horns

Fuel and water fillers

#### **AFT COCKPIT**

Self-draining

Upholstered seat with fender and life raft stowage space below

Cockpit lighting

Cockpit cover

Stainless steel handrails

Gas strut assisted hatch to lazarette stowage area

Lockable access hatch to engine room

Overboard vented, self-draining locker for 2 gas bottles

Transom door leading to integral bathing platform

Reserve manual bilge pump and controls

Remote fuel cocks located in locker

Full-length transom bathing platform with foldaway swimming ladder, hot and cold shower, teak decking, storage compartment and dinghy storage removable chock system

220/240v shore support inlet and cable stowage locker

#### **FLYBRIDGE**

Dual station instrument controls (see Lower Helm Position)

Double helm seat with fore and aft adjustment

U-shaped upholstered sofa with drinks table

Double sunbed with cushions

Loudspeakers linked to saloon stereo CD/radio

Integral stairway from aft cockpit with access hatch

Wind deflector screens
Stainless steel handrails
GRP radar arch
Console and seat covers
Matched whip aerials for VHF R/T and radio
Refrigerated top loading cool box
Bilge pump audible alarm

#### LOWER HELM POSITION

Twin helm seats with fore and aft adjustment for helmsman
Twin windscreen wipers with blade-mounted freshwater screen wash system
Burr elm instrument console with engine instruments and fuel gauges

# DUAL STATION INSTRUMENTS AND CONTROLS AT FLYBRIDGE AND LOWER HELM POSITION

Rudder position indicator

Electronic engine controls

Visual and audible engine warning system

Hydraulic steering

Electric anchor winch remote control

Trim tab controls with indicators

VHF with DSC R/T with intercom to flybridge

Speed and distance log

Echo sounder with alarm

Remote control searchlight

High speed magnetic compass

Horn button

Bilge pump controls with visual 'pump running' warnings

24v and 220/240v electrical control panels

**PVC** sunscreens

Riding light, helm and navigation light control switches

12v outlet

Chart table with light and chart stowage

Sliding tinted side window adjacent to helmsman

Stowage under helm seat

#### **DECK SALOON**

U-shaped sofa with dining table to starboard (converts to double berth)

Moveable 2-seater sofa

Stereo CD/radio with saloon and exterior speakers

Sideboard units with glass, bottle and general stowage and space for optional refrigerator

Curtains, venetian blinds or sunscreens to all windows and doors

Tinted opening side windows

Overhead lighting
Triple stainless steel framed sliding doors to cockpit
Clock with barometer

#### **GALLEY**

Avonite worktop

Recessed 3-zone gas hob with flame-failure protection and cover

Extractor fan

Combination microwave/ conventional oven with grill

Twin-bowl stainless steel sink with mixer tap

24v/240v fridge/freezer

Overhead lighting

Dedicated crockery and cutlery stowage

General storage cupboards

Sliding tinted window

# OWNER'S CABIN AND EN-SUITE

Large double bed with drawers below

Large wardrobe

Forward mirror

Dressing table with mirror

Cupboard with shelves

Overhead lighting and individual berth lights

Deck hatch with flyscreen and blind

Washbasin with mixer tap

Separate shower area with automatic pump-out

Extractor fan

WC roll holder

Glass holder

Soap dish in shower

Towel ring

Mirror

Storage locker

# **GUEST CABIN**

Two full-size single berths
Wardrobe with shelf space
Storage lockers
Overhead lighting and individual berth lights

#### **GUEST/ DAY HEAD**

Washbasin with mixer tap

Shower area with automatic pump-out

Extractor fan

WC roll holder

Glass holder

Soap dish in shower

Towel ring

Mirror

Storage lockers

Separate access to passageway

#### POWER AND DRIVE SYSTEMS

4-bladed propellers in nickel aluminium bronze

Engine room lighting

Hydraulic steering system

Lockable access hatch and ladder from cockpit to engine room

Trim tabs with indicators Electronic engine and gear shift controls

Engine room extractor fan with electronic time delay

2 x heavy-duty batteries for engine starting

4 x heavy-duty auxiliary batteries

Battery link facility with remote control at helm position

Both battery banks are charged using a voltage sensitive relay that parallels both battery banks when a charging source is present

60-amp 24v float battery charger

Remote battery master switches with control switch at main switch panel

Circuit breakers on all circuits

24v to 12v voltage dropper on certain navigation and radio circuits

220/240 Volt:

Shore support inlet in cockpit locker with storage for cable

Polarity check system

Earth leakage safety trip

Circuit breakers on all circuits

Power points (240v) in:

Owner's suite

Guest suite

Galley

Saloon

Shaver points in both bathrooms

# **FUEL SYSTEM**

Fuel fillers on port and starboard side decks

High-capacity fuel filters/water traps

Remote fuel cock controls in cockpit locker

Fuel gauges at lower helm position

#### WATER SYSTEM

Water heated by engine and 240v immersion heater Automatic water pump with filter Main circuit breaker at switch panel Water level gauge Deck filler

# **BILGE PUMPS**

Automatic electric bilge pumps (with manual override) in: Engine room Forward accommodation Aft lazarette (4 in all)

High-capacity manual bilge pump with valve system and suction points in the same areas

# **OWNER COMMENTS**

Tender and outboard available under separate negotiation. Refurbished and replacement SIMRAD VHF handsets (2023) Replacement flush and rinse pumps (2023) Carbon filter replacement (2023)





























































































# **DISCLAIMER**

Whilst every care has been taken in the preparation of these particulars, their accuracy is not guaranteed. They are intended as guides only and as such do not constitute a part of any contract. A prospective purchaser is advised to check all particulars and where appropriate and at his own expense to employ a qualified marine surveyor to carry out a survey and/or to have an engine trial conducted, which if conducted by us shall not imply any liability on our part. All dimensions, performance figures & range notes given are approximate and should be treated as a guide only. Pictures may be from a brochure or of a similar vessel. Engine hours shown are correct at the time of preparation of the particulars, but will vary with usage. Availability of specific vessels may be subject to change, we therefore recommend you call for confirmation. N.B. Ribs, dinghies, water toys and out-board engines are not included in the sale unless other wise stated.

+44 (0) 1305 766 504 SALES@JDYACHTS.COM © JD YACHTS 2002 - 2024. ALL RIGHTS RESERVED.



