# JYACHTS.

JD Yachts 80 The Esplanade Weymouth Dorset United Kingdom DT4 7AA

Tel: +44 (0)1305 766 504 sales@jdyachts.com



# AZIMUT S8 NOTIMETODIE

EUR 3,495,000 EX TAX

# **MAIN CHARACTERISTICS**

Year: 2023

Hull Colours: Grey

Lying: Fort Lauderdale, USA

Engine(s): 3 x 1000 HP Diesel VOLVO PENTA IPS 1350

Hours: 85

Length: 24.63 m / 80' 10"

Beam: 5.550 m / 18' 3"

Draft: 1.750 m / 5' 9"

Weight: 64 tons

Fuel Capacity: 4000 litres / 879 gallons

Water Capacity: 1100 litres / 242 gallons

Accommodation: 8 berths in 4 cabins

# **EXTRAS**

- Additional Kohler generator 28 kW
- Cockpit docking-manoeuvring station
- Double motorized shore power cord reel
- Seakeeper stabilizer 18
- Naviop upgraded Package (upgrade of standard package to include air conditioning controls)
- Additional control for electric searchlight
- · Additional cleats in midship
- Additional waterproof socket, inside the storge under the stairs to flybridge
- Additional waterproof socket, inside the storge on the port step by the switch for the motorized shore power
- cord reel
- · Aft sunbathing cushions with adjustable backrests
- · Backrest for sunbathing cushion on bow flybridge
- Bimini on flybridge (automatic)
- Co-pilot seat on fly
- Cover for garage door with logo
- Electric blackout blind for glass roof in main deck
- · Electric searchlight with additional control
- Flybridge furniture with sink, barbecue and icemaker
- · Fresh water connection for bow washing
- Hatch on flybridge
- · Hauling/launching system for jet ski
- · Hauling/launching system for tender
- Hidden lights on bow (nr. 4)
- Luxury Lights package for exteriors
- · Manoeuvring lights on bow
- Painted bow handrail in Island Volcanic Grey
- Painted domes
- Painted flybridge perimetric profile in Island Volcanic Grey
- Painted radar mast and instruments
- Prop speed on propulsion system
- Shower on aft (removable)
- Sofa on aft flybridge in Batyline fabric with hi-lo table convertible in sunbed (cushion included)
- Spotlights on aft flybridge (n.6)
- Sun shade sail in cockpit with two removable poles
- Sun shade sail on bow with removable poles for lounging and sunbathing
- Sunbathing cushions on bow with adjustable backrests
- Table on bow with carbon finishing top
- · Teak on flybridge deck and bow area
- Telescopic gangway
- Underwater lights on sides (n.4 in total, n.2 for each side)
- Underwater lights on transom (n.2)
- Upgrade external standard cushions in Batyline fabric
- · Watertight hand control for anchor winch

- Additional folding bed in crew cabin
- Additional folding bed in starboard guest cabin
- Additional sockets: in salon behind the sofa on starboard, in salon on the portside column base of the portside door, portside guest
- Copilot seat at main helm
- · Designer table in dinette
- Dimmed lights in lower deck
- Domotic lights in salon
- · Luxury Lights package for interiors
- · Organized storage area under galley floor
- Roman blinds in cabins (automatic in master cabin only)
- Roman blinds in salon (automatic)
- · Safe in master cabin
- Salon bar furniture with sink, refrigerator and icemaker
- Dishwasher
- Refrigerator and microwave oven in crew area (portside cabin)
- Washer and dryer in crew cabin (two separate units)
- Wine cooler for storage under galley floor
- Garmin AIS 800 1 Garmin Platinum package 1

# STANDARD SPECIFICATION

### **FLYBRIDGE**

Climbing ladder in stainless steel and GRP with teak steps and side handrail

GRP non-slip floor

Plexiglas flybridge screen with stainless steel supports

Fore sunbed area on port side with re-movable cushions for outdoors

Control station on starboard side with helm seat

Flybridge dashboard consisting of:

- VOLVO engine display
- Raymarine electronic navigation in- struments Bronze version (up to serial no. 012)
- Garmin electronic navigation instru- ments (from serial no. 014)
- Engine throttles
- Adjustable steering wheel
- communication system VHF
- Bow thruster controls
- audible alarm controls
- Trim tab controls (intruder) built in the engine throttles
- 12 V socket
- Chain meter counter
- monitoring display

#### **BOW**

One 50 kg (110.2 lb) galvanized steel anchor

One 100-meter (328'1") galvanized steel chain, diameter 14 mm /0.55 in)

Maneuver area composed of:

- two T-head cleats
- two stainless steel chocks
- one 3500 W winch
- open winch controls

One chain locker accessible through watertight hatch, with drainage and enough space to hold four fenders

Chain washing pump

Stainless steel anchor line anti-rubbing protections

One bow hatch

Two sunbed areas aft of the mooring area, with removable cushions in fabric for outdoors

One "C" shaped sofa aft of the sunbed area with removable cushions in fabric for outdoors

Three lockers under the sofa

Protective cover for cushions and sunbed areas

Four stainless steel glass racks (next to each sunbed area and at the sides of the sofa)

Grabrails with upper GRP insert

Two electric windscreen wipers

# **COCKPIT**

Access onboard from stern, starboard side

Two stainless steel aft gates

Teak floor

Scuppers

Mooring stations with:

- two T-head cleats
- two stainless steel chocks
- two 1700 W winches
- open winch controls

Two shore socket lockers, water connection, and shower on port side

One shore socket locker on starboard side

Installation of recommended tender and jet-ski:

- tender: Azimut-Pirelli J39 light (OPT see list)
- jet-ski: GTX LIMITED 300 (non-standard option and not included in list)

# PLATFORM/GARAGE

Carbon pivoting door to access the garage, size:

- closed: 3270 x 865 mm (128.74 x 34.06 in)
- open: 3270 x 2503 mm (128.74 x 98.54

in)

- rated capacity: 720 kg (1587.3 lb) provided with:
- platform floor in teak
- stern platform floor in teak

Double staircase (one per bulwark) to access the platform covered in teak Manual emergency swimming ladder on starboard side

# **WHEELHOUSE**

Saloon door (aft)

Pantograph door on port walk around The wheelhouse zone includes:

Helm seat with storage underneath

Carpeted floor

Ceiling with a pattern of panels on opaque black background

Lacquered mullions and opaque black window carters

LED technology lighting

**Engine display** 

Large"C" shapedsofaonportsideagainst the bulwark

One coffee table

One container cabinet located forward of the port side sofa

One large pouf on starboard side

One compartment containing the TV set lift mechanism

One cabinet containing tableware lo-cated between pouf and dining port side

Carpeted floor

Ceiling with a pattern of panels on opaque black background

Lighting with ceiling-mounted recessed LED strips and spotlights

Sockets

Air conditioning control panel

Air conditioning outlet and inlet grids built in the internal furnishing

Two panoramic windows on bulwarks

Side fabric curtains
Saloon door curtain in fabric

#### **GALLEY**

Sliding access door

Laminated floor

Avonite Milk White worktop

Double stainless steel sink

Induction type four-hob range

Silicone pot holder

Extractor hood with outwards extrac-tion

194 I (6.85 cu.ft) fridge + 62 I (2.19 cu.ft) freezer

40 I (1.41 cu.ft) oven

Storage wall cabinets

Two portlights

Skylight

Ceiling with pattern of panels with perimeter frame

**LED** lighting

Sockets

Air conditioning system control panel

Air conditioning outlet and inlet grid built in the internal furnishing

# **LOBBY AND CORRIDOR**

Carpeted floor

Carpeted steps

Lacquered ladder walls

Lacquered walls for corridor towards owner's cabin (aft)

Upholstered walls for corridor towards VIPcabin(fore), excludinglacqueredpor- tal in front of the VIP cabin entrance

Handrail on stairs

Storage in the corridor under the ladder on port side of the owner's cabin access door

LED technology lighting

#### **OWNER'S CABIN**

Central entrance

Owner's bed at the center of the yacht, with foldaway bed base and storage locker below

Headboard

Mattress, pillows and bedspread

Two bedside tables with drawer

Two reading lights

Two fixed panoramic windows

Two openable round portlights built-in the panoramic windows

Venetian blinds

One chest of drawers on port bulwark

One chaise longue on starboard side

One storage cabinet located on star- board bulwark aft of the chaise longue

One bookcase on starboard side forward of the chaise longue

Large mirror in front of the bed

Carpeted floor

Lacquered wood-upholstered bulwarks

Ceiling with pattern of panels with perimeter frame

Main lighting with LED technology and dimmer

LED technology courtesy lighting

Sockets

Air conditioning system control panel

Air conditioning outlet and inlet grids built in the internal furnishing

Direct access to the dressing through hinged door aft of the cabin, port side

Directaccess to the head through hinged door aft of the cabin, starboard sid, independent access

from owner's cabin

Washbasin in Vetro Freddo recessed un- der the top

Washbasin top in marble

Washbasin cabinet base with storage

Cabinet beside the washbasin cabinet base, with two open compartments and storage

Mirror with wall unit in the central part

**Portlight** 

Venetian blind

Wall unit above portlight

**TECMA** toilet

Wood essence furniture

Floors and bulkhead upholstery in wood essence

Ceiling with pattern of panels with perimeter frame

LED technology lighting

Socket

Head accessories

A/C outlet grid

Air extractor

Shower enclosure with:

- glass and aluminum access door with towel holder built in the handle
- shower enclosure walls covered with laminate
- removable grating
- marble shower column
- thermostatic mixer
- hand-held and ceiling-mounted shower head
- watertight spotlights
- A/C suction grating

### OWNER'S DRESSING ROOM

Wardrobes equipped with hanger bar

**LED** lighting

Chest of drawers

Full length mirror

Floors and bulkhead upholstery in wood essence

## **OWNER'S HEAD**

Located aft of the owner's cabin, on starboard side.

# STARBOARD SIDE GUEST CABIN

Two fixed single beds

Mattresses, pillows, and bedspreads

One bedside table with drawer

Two reading lights

One wardrobe with hanger bar and shelves

One fixed panoramic window

One round openable portlight, built in the panoramic window

Venetian blind

Carpeted floor

Lacquered wood-upholstered bulwarks

Ceiling with pattern of panels with perimeter frame

LED technology lighting

Sockets

Air conditioning system control panel

Air conditioning outlet and inlet grid built in the internal furnishing

Directaccess to the head through hinged door at the aft side of the cabin

#### STARBOARD GUEST HEAD

Access from starboard guest cabin and from central corridor

Washbasin in Vetro Freddo recessed un- der the top

Washbasin top in marble

Washbasin cabinet base

Mirror with wall unit in the central part

**TECMA** toilet

**Portlight** 

Venetian blind

Wood essence furniture

Floors and bulkhead upholstery in wood essence

Ceiling with pattern of panels with perimeter frame

LED technology lighting

Socket

#### **PORT SIDE GUEST CABIN**

Two fixed single beds

Mattresses, pillows, and bedspreads

Upholstered headboards

One bedside table with drawer

Two reading lights

One wardrobe with hanger bar and shelves

One fixed panoramic window

One round openable portlight, built in the panoramic window

Venetian blind

Carpeted floor

Lacquered wood-upholstered bulwarks

Paneled ceiling with perimeter frame

LED technology lighting

Sockets

Air conditioning system control panel

Air conditioning outlet and inlet grid built in the internal furnishing

Directaccess to the head through hinged door at the fore side of the cabin

#### **PORT GUEST HEAD**

Independent access from port guest cabin

Washbasin in Vetro Freddo recessed un- der the top

Washbasin top in marble

Washbasin cabinet base

Cabinet beside the washbasin cabinet base, with two open compartments

Mirror with wall unit in the central part

**TECMA** toilet

**Portlight** 

Venetian blind

Wood essence furniture

Floors and bulkhead upholstery in wood essence

Ceiling with pattern of panels with perimeter frame

LED technology lighting

Socket

Head accessories

A/C outlet grid

Air extractor

Shower enclosure with:

- glass and aluminum access door with towel holder built in the handle
- shower enclosure walls covered with laminate
- removable grating
- thermostatic mixer
- hand-held shower head
- watertight spotlights
- A/C suction grating

# **VIP CABIN**

Double bed at the center of the yacht, withfoldawaybedbaseandlocker below

Mattress, pillows and bedspread

Upholstered headboard

Two bedside tables without drawer un-derneath

Two reading lights

One wardrobe with hanger bars and shelves located on port side at the foot of the bed

One wardrobe with hanger bars and shelves located on starboard side at the foot of the bed

Two wall units, one on each side of the cabin

Two open compartments under the wall units

Full-height mirror in front of the bed

Two fixed windows

Two openable round portlights built-in the windows

Venetian blinds

Carpeted floor

Wood-upholstered bulwarks

Ceiling with pattern of panels with perimeter frame provided with openable safety hatch

LED technology main lighting

LED technology courtesy lighting

Sockets

Air conditioning system control panel

Air conditioning outlet and inlet grid built in the internal furnishing

Directaccess to the head through hinged door aft of the cabin, starboard side

#### **VIP HEAD**

Independent access from VIP cabin

Washbasin under top

Washbasin top in marble

Washbasin cabinet base with panels and shelves

Mirror with wall unit in the central part

Two open compartments

**TECMA** toilet

Portlight

Venetian blind

Wood essence furniture

Floors and bulkhead upholstery in wood essence

Ceiling with pattern of panels with perimeter frame

LED technology lighting

Socket

Head accessories

A/C outlet

Air extractor

Shower enclosure with:

- glass access door
- shower enclosure walls covered with laminate
- removable grating
- thermostatic mixer
- hand-held shower head
- watertight spotlights
- A/C suction grating

#### **COMMANDER'S CABIN**

Access through the door located along the crew area corridor, port side

Single bed with storage underneath

Mattress, pillows and bedspread

One reading light

One wardrobe with hanger bar and shelves

Wall unit above the bed

Laminated floor

**Portlight** 

Venetian blind

**LED** lighting

Socket

Air conditioning system control panel

Air conditioning outlet and inlet grid built in the internal furnishing

#### **CREW / LAUNDRY AREA**

The commander's cabin on port side

The crew head and the service compart- ment with washer/dryer at the center of the boat

The crew cabin on starboard side

#### **CREW HEAD**

Access through a door located at the center of the crew area corridor.

Washbasin

Washbasin cabinet base with panels and shelves

Wall unit with panel and built-in mirror

**TECMA** toilet

Wood essence furniture

Laminated floor

LED lighting

Socket

Head accessories

Aspirator for air extraction, outwards

A/C outlet grid

Shower enclosure with:

- shower curtain
- removable grating
- shower head with flexible pipe

# **CREW CABIN**

Access through a door at the end of the crew area corridor, starboard side

Full size single bed with storage under- neath

Mattress, pillows and bedspread

One reading light

One wardrobe with hanger bar and shelves

Wall unit

Laminated floor

**Portlight** 

Venetian blind

**LED** lighting

Socket

Air conditioning system control panel

Air conditioning outlet grid built in the internal furnishing

#### **ELECTRIC SYSTEM**

Shore-powered power supply

DC electric panel: Installed on fore bulk- head of the engine room AC electric panel: Installed on fore bulk- head of the engine room

Auxiliary electric panel: Installed in the corridor area under the lower deck ac- cess ladder

Emergencycontrolpanel: Installedinthe internal wheelhouse area

Battery cut-out/emergency/fire extinguishing system control panel: located in the cockpit

Dimmers for light switches in cockpit and saloon

Junction boxes in all areas.
















































# AZIMUT S8 NOTIMETODIE































































# **DISCLAIMER**

Whilst every care has been taken in the preparation of these particulars, their accuracy is not guaranteed. They are intended as guides only and as such do not constitute a part of any contract. A prospective purchaser is advised to check all particulars and where appropriate and at his own expense to employ a qualified marine surveyor to carry out a survey and/or to have an engine trial conducted, which if conducted by us shall not imply any liability on our part. All dimensions, performance figures & range notes given are approximate and should be treated as a guide only. Pictures may be from a brochure or of a similar vessel. Engine hours shown are correct at the time of preparation of the particulars, but will vary with usage. Availability of specific vessels may be subject to change, we therefore recommend you call for confirmation. N.B. Ribs, dinghies, water toys and out-board engines are not included in the sale unless other wise stated.

+44 (0) 1305 766 504 SALES@JDYACHTS.COM © JD YACHTS 2002 - 2025. ALL RIGHTS RESERVED.



