JYACHTS.

JD Yachts 80 The Esplanade Weymouth Dorset United Kingdom DT4 7AA Tel: +44 (0)1305 766 504 sales@jdyachts.com



PRINCESS 88 VON B

EUR 3,695,000 INC TAX

MAIN CHARACTERISTICS

Year: 2015

Hull Colours: Blue

Lying: Alicante, Spain

Engine(s): 2 x 2000 HP MTU 12V M93

Hours: 1987

Length: 26.82 m / 87' 12"

Beam: 6.300 m / 20' 8"

Draft: 1.700 m / 5' 7"

Weight: 74 tons

Fuel Capacity: 8400 litres / 1846 gallons

Water Capacity: 1500 litres / 330 gallons

Accommodation: 12 berths in 4 cabins

EXTRAS

- Raymarine Radar/Chartplotter and GPS with three GS165 brilliant colour multi-functional displays at lower console with remote control keyboard
- Additional Raymarine e165 multifunction 15.4" display
- Raymarine e125 12.1" multifunction display to upper helm
- Dual station echo sounder and alarm
- Stabilisers equipped with 230-volt AC pump
- GRP Flybridge hardtop with opening centre section
- · Electro-hydraulic fold down balcony sliding doors
- Letterbox type passerelle
- Cockpit bar unit including top entry cool box/sink and storage cupboards
- · Waterproof speakers linked to flybridge audio system with separate local controls
- · 4 lumishore SMX blue underwater transom lights
- Icemaker located in flybridge wetbar
- Spa bath on flybridge
- Freshwater maker
- Holding tanks
- · Reverse cycle air-conditioning throughout
- TRAC Hydraulic system
- TRAC Star 9X fin stabiliser system and inline Parker silencer.

STANDARD SPECIFICATION

NAVIGATIONAL EQUIPMENT

Raymarine radar / chart plotter and GPS with three GS165 brilliant colour multi-functional displays at lower console with remote control keyboard, which controls all three screens.

Additional Raymarine e165 multifunction 15.4" display

Raymarine e125 12.1" multifunction display to upper helm

Dual station echo sounder and alarm

EU version VHF

European version plotter charts

DECK EQUIPMENT

GRP Flybridge hardtop with opening centre section

Electro-hydraulic fold down balcony sliding doors to starboard side of saloon / dining area leading to balcony

Side entry gates to aft port and starboard side decks

Letterbox type passerelle

Cockpit bar unit including top entry cool box / sink and storage cupboards

Flybridge linked to saloon audio system

Cockpit waterproof speakers linked to flybridge audio system

Foredeck seating walk-through area

Waterproof speakers linked to flybridge audio system with separate local controls

4 lumishore SMX blue underwater transom lights

Icemaker located in flybridge wetbar

Spa bath on flybridge

Dinghy chocks on bathing platform

SYSTEMS

TRAC Hydraulic system(consisting of separate engine driven hydraulic pumps on each engine with cross connections allowing any system to be supplied with hydraulic power from either engine) TRAC Star 9X Fin stabilizer system and inline Parker silencer.

Stabilisers equipped with 230-volt AC pump driven by a 230 Volt AC variable frequency drive (VFD) when the yacht is 'at rest'

Freshwater maker (160 litres / hour)

Continental 220V / 240V sockets

Intellian satellite TV system

Holding tanks

2 x 60 amp Chargemaster battery chargers

Reverse cycle air-conditioning throughout vessel

INTERIOR ARRANGEMENTS

Saloon and dinette flooring in wenge timber laid with insert rugs in aft saloon and dining area Galley and wheelhouse flooring in wenge

Black amethyst galley worktop

Bianco Gioia marble to all bathroom worktops and flooring

Siminetti Bianco mosaic bathroom tiles with Kerakoll Eco White grout

Mood lighting in blue

Standard saloon layout has an L-shape sofa to port side / sofa to starboard and 2 armchair to aft end

Full beam master stateroom with bathroom

Forward cabin double berth with en-suite

Starboard cabin double berth with en-suite

Port cabin with electrically operated double berth conversion + en-suite

INTERIOR EQUIPMENT

Combination washer / dryer fitted to lower accommodation lobby

22" LED TV with Fusion IP700 radio / iPod / MP3 playerwith video and Bluetooth fitted to port cabin

27" LED TV with Fusion IP700 radio / iPod / MP3 playerwith video and Bluetooth fitted to port cabin to crew mess area

Winecoolers fitted in saloon and master cabin

Ice-maker in saloon

Complete set of mosquito screen for all opening portholes

Galley upright fridge and freezer uses power inverter to allow it to be dual voltage using 24-volt DC









































































































DISCLAIMER

Whilst every care has been taken in the preparation of these particulars, their accuracy is not guaranteed. They are intended as guides only and as such do not constitute a part of any contract. A prospective purchaser is advised to check all particulars and where appropriate and at his own expense to employ a qualified marine surveyor to carry out a survey and/or to have an engine trial conducted, which if conducted by us shall not imply any liability on our part. All dimensions, performance figures & range notes given are approximate and should be treated as a guide only. Pictures may be from a brochure or of a similar vessel. Engine hours shown are correct at the time of preparation of the particulars, but will vary with usage. Availability of specific vessels may be subject to change, we therefore recommend you call for confirmation. N.B. Ribs, dinghies, water toys and out-board engines are not included in the sale unless other wise stated.

+44 (0) 1305 766 504 SALES@JDYACHTS.COM © JD YACHTS 2002 - 2025. ALL RIGHTS RESERVED.



